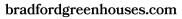
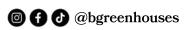


Barrie Location 4346 Highway 90 Springwater, Ontario L9X 1T7

Bradford Location

3817 County Road 4 Bradford, Ontario L3Z 2A5







Haden Mango Mangifera indica 'Haden'

Height: 30 feet

Spread: 15 feet

Sunlight: O

Hardiness Zone: 9b

Description:

A widely cultivated selection presenting long, deep green, glossy lanceolate leaves and panicles of white and pink, fragrant flowers; golden yellow fruit with deep red blushes are sweet and juicy, great for a variety of applications, from savory to sweet

Edible Qualities

Haden Mango is a medium-sized tree that is commonly grown for its edible qualities. It produces yellow oval fruit (technically 'drupes') with a scarlet blush and orange flesh which are usually ready for picking in early summer. The fruits have a sweet taste with a juicy texture and a sweet fragrance.

The fruit are most often used in the following ways:

- Fresh Eating
- Eating When Cooked/Prepared
- Baking
- Preserves
- Juice-Making

Features & Attributes

Haden Mango has attractive dark green foliage with light green veins which emerges coppery-bronze in spring on a tree with a round habit of growth. The glossy pointy leaves are highly ornamental and remain dark green throughout the winter.



Haden Mango fruit Photo courtesy of NetPS Plant Finder

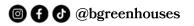


Haden Mango fruit and flesh Photo courtesy of NetPS Plant Finder



Barrie Location 4346 Highway 90 Springwater, Ontario L9X 1T7 **Bradford Location** 3817 County Road 4 Bradford, Ontario L3Z 2A5

bradfordgreenhouses.com



This is an evergreen tree with a more or less rounded form. Its average texture blends into the landscape, but can be balanced by one or two finer or coarser trees or shrubs for an effective composition. This is a relatively low maintenance plant, and may require the occasional pruning to look its best. It is a good choice for attracting birds and bees to your yard. It has no significant negative characteristics.

Aside from its primary use as an edible, Haden Mango is sutiable for the following landscape applications;

- Shade
- Orchard/Edible Landscaping
- Container Planting

Planting & Growing

Haden Mango will grow to be about 30 feet tall at maturity, with a spread of 15 feet. It has a high canopy of foliage that sits well above the ground, and is suitable for planting under power lines. As it matures, the lower branches of this tree can be strategically removed to create a high enough canopy to support unobstructed human traffic underneath. It grows at a medium rate, and under ideal conditions can be expected to live for approximately 20 years. This is a self-pollinating variety, so it doesn't require a second plant nearby to set fruit.

This plant is typically grown in a designated edibles garden. It should only be grown in full sunlight. It does best in average to evenly moist conditions, but will not tolerate standing water. It is not particular as to soil pH, but grows best in sandy soils. It is somewhat tolerant of urban pollution. This is a selected variety of a species not originally from North America.; however, as a cultivated variety, be aware that it may be subject to certain restrictions or prohibitions on propagation.

Haden Mango is a good choice for the edible garden, but it is also well-suited for use in outdoor pots and containers. Because of its height, it is often used as a 'thriller' in the 'spiller-thriller-filler' container combination; plant it near the center of the pot, surrounded by smaller plants and those that spill over the edges. It is even sizeable enough that it can be grown alone in a suitable container. Note that when grown in a container, it may not perform exactly as indicated on the tag - this is to be expected. Also note that when growing plants in outdoor containers and baskets, they may require more frequent waterings than they would in the yard or garden. Be aware that in our climate, most plants cannot be expected to survive the winter if left in containers outdoors, and this plant is no exception. Contact our experts for more information on how to protect it over the winter months.