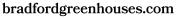
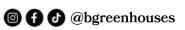


Barrie Location 4346 Highway 90 Springwater, Ontario L9X 1T7

Bradford Location

3817 County Road 4 Bradford, Ontario L3Z 2A5







Caroline Raspberry Rubus 'Caroline'

Height: 5 feet Spread: 3 feet Spacing: 24 inches Sunlight: **O** Hardiness Zone: 4a

Group/Class: Primocane - Fall Bearing

Description:

Fall-bearing variety producing abundant tasty red fruit, improved disease resistance, prune canes to the ground in late fall; raspberries are quite shrubby looking and require careful placement in the landscape, regular pruning and protection from birds



Caroline Raspberry fruit Photo courtesy of NetPS Plant Finder

Edible Qualities

Caroline Raspberry is a medium-sized shrub that is commonly grown for its edible qualities. It produces clusters of red heart-shaped berries which are usually ready for picking from late summer to mid fall. The berries have a sweet taste and a juicy texture.

The berries are most often used in the following ways:

- Fresh Eating
- Cooking
- Baking
- Preserves
- Canning
- Freezing

Features & Attributes

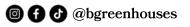
Caroline Raspberry has rich green deciduous foliage on a plant with an upright spreading habit of growth. The fuzzy oval compound leaves do not develop any appreciable fall colour. It features an abundance of magnificent red berries from mid summer to early fall.



Barrie Location 4346 Highway 90 Springwater, Ontario L9X 1T7 **Bradford Location**

3817 County Road 4 Bradford, Ontario L3Z 2A5

bradfordgreenhouses.com



This is an open multi-stemmed deciduous shrub with an upright spreading habit of growth. Its relatively coarse texture can be used to stand it apart from other landscape plants with finer foliage. This is a high maintenance plant that will require regular care and upkeep. Each spring, cut back all dead and two-year old canes to the ground, leaving only last year's growth standing. It is a good choice for attracting birds to your yard. Gardeners should be aware of the following characteristic(s) that may warrant special consideration;

- Suckering
- Disease
- Spiny

Aside from its primary use as an edible, Caroline Raspberry is sutiable for the following landscape applications;

- Mass Planting
- Naturalizing And Woodland Gardens
- Orchard/Edible Landscaping

Planting & Growing

Caroline Raspberry will grow to be about 5 feet tall at maturity, with a spread of 3 feet. When grown in masses or used as a bedding plant, individual plants should be spaced approximately 24 inches apart. It tends to be a little leggy, with a typical clearance of 1 foot from the ground, and is suitable for planting under power lines. It grows at a fast rate, and under ideal conditions can be expected to live for approximately 10 years. This is a self-pollinating variety, so it doesn't require a second plant nearby to set fruit.

This shrub may not always play well with others; as such, it is best grown in its own designated garden space or isolated area of an edibles garden. It should only be grown in full sunlight. It prefers to grow in average to moist conditions, and shouldn't be allowed to dry out. It is not particular as to soil type or pH. It is somewhat tolerant of urban pollution. This particular variety is an interspecific hybrid. It can be propagated by division; however, as a cultivated variety, be aware that it may be subject to certain restrictions or prohibitions on propagation.